

WELCOME TO RASCW

LET'S GET INTRODUCED!



REALTORS" ASSOCIATION OF SOUTH CENTRAL WISCONSIN

YOU and YOUR Associations

There are THREE associations that you are part of:

- NAR National Association of REALTORS® (National)
- WRA Wisconsin REALTORS® Association (State)
- RASCW REALTORS® Association South Central WI (Local)



follow us

f

RASCW.ORG

The Voice for Real Estate
The NAR Consists of Members of ALL of the
STATE and LOCAL Associations
NATIONWIDE.











Watch this video in its entirety, along with many other NAR videos at:

https://www.youtube.com/cha nnel/UCHkeJOyp0Pb3dJSt4i XjPQA











- Library
- Magazine
- **Statistics**
- **National Advertising**
- **National Convention**
- National REALTOR Database
- RPR



follow us

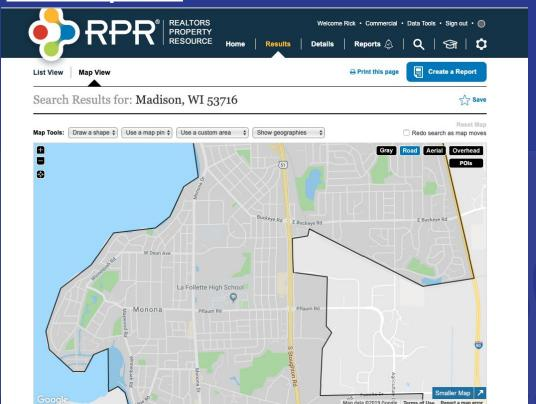




RASCW.ORG

RPR - REALTORS Property Resource

www.narrpr.com



100% Owned by REALTORS®: Created by NAR for the sole purpose of providing data needed to meet the demands of clients.

Exclusively for REALTORS®: No third party or public access...quaranteed. The only way a non-REALTOR® has access to the data is through a report CREATED by a REALTOR®

No Cost Member Benefit: RPR is a benefit offered exclusively to REALTORS® at NO COST. Services Residential, Commercial, Brokers, Appraisers and MLSs.

NAR Statistics

follow us

RASCW.ORG









ASSOCIATION of REALTORS* Q Search **Real Estate Topics** Membership **Research & Statistics Political Advocacy** About NAR Education **Events Browse** Research and Statistics y in 🖶 + The NATIONAL ASSOCIATION OF REALTORS® provides the latest real estate research and statistics that affect the industry. Get the stats and stay informed. Rach27 / iStock / Getty Images Plus



Where Do I Find NAR Resources?

www.nar.realtor

Online shopping for Real Estate Products, including marketing strategies, statistics and much more PLUS National REALTOR Database and Updates on Real Estate related issues.











Advanced Education & Designations



Accredited Buyer Representative



Certified Residential Specialist



Graduate, REALTOR Institute

Visit NAR.realtor for more information of other designations!

The WRA is a STATE ASSOCIATION made up of Members of the NINETEEN
Wisconsin Local Associations.





Where Do I Find WRA Resources?

www.wra.org

Online shopping for Real Estate Products, including marketing strategies, statistics and much more PLUS Wisconsin REALTOR Database, Legal Hotline and Updates on LOCAL Real Estate related issues.



WRA Member Benefits & Services

- Continuing Education and Licensing Courses
- Learning and success tips on building your business
- Access to ZipForms
- Legal updates on issues affecting your business
- Legal Hotline!
- Intervention with Department of Safety and Professional Services
- Government Affairs and Lobbying at the State Level
- Monthly Magazine
- State Conventions

WRA Statistics

myWRA Education Legal News Resources Products Government Affairs Foundation Contacts



Search WRA

Home > Resources > Property Data

Wisconsin Housing Statistics

Sales estimates for the state are provided by the National Association of REALTORS®, which seasonally adjusts quarterly sales figures. All county figures on sales volume and median prices are compiled by the WRA and are not seasonally adjusted. Median prices are only computed if the county recorded at least 10 home sales in the quarter. Beginning in 2010, all historical sales volume and median price data at the county level have been re-benchmarked using the Techmark system, which accesses MLS data directly and in real-time.

Find out the number of home sales and the median price of a home by county. Simply select the region from the map below and then select the county from the list of counties within that region.



Statewide

Housing Stats by Month

± Excel

Month Quarter

Number of Home Sales

	Jan	Feb	Mar	Apr	May	Jun	Jul	Aug	Sep	Oct	Nov	Dec	YTD
2007	2,932	3,270	4,552	5,105	6,475	7,143	6,132	6,488	4,677	4,422	3,894	3,215	58,305
2008	2,341	2,889	3,245	3,764	4,695	4,993	4,600	4,553	3,810	3,650	2,483	2,583	43,606
2009	1,578	2,082	2,871	3,362	4,128	4,959	4,943	4,596	4,192	4,548	4,145	2,707	44,111
2010	1,799	2,315	3,815	5,289	5,592	5,932	3,555	3,897	3,823	3,723	3,210	3,373	46,323
2011	2,552	2,645	3,791	4,421	4,910	5,632	5,258	5,299	4,821	4,420	3,941	3,941	51,631
2012	2,881	3,193	5,014	5,322	6,167	7,131	6,118	6,600	5,362	5,562	4,986	4,474	62,810
2013	3,493	3,664	5,297	5,917	7,418	7,602	7,322	7,819	6,095	5,751	4,939	4,641	69,958
2014	3,335	3,371	4,753	5,384	7,266	7,756	7,436	7,594	6,190	6,484	4,789	4,825	69,183
2015	3,480	3,638	5,612	6,629	8,171	9,500	9,023	7,951	7,211	7,081	4,929	5,574	78,798
2016	3,926	3,784	5,666	7,561	8,284	10,088	8,760	8,638	7,875	7,114	6,075	5,922	83,692
2017	4,031	3,752	6,176	6,974	8,676	10,555	8,567	8,871	7,857	7,497	6,476	5,761	85,191
2019	4.164	3 009	5.000	6 080	8 227	0.539	9.554	0.434	7 120	7.462	6.610	4 066	93 144





follow us







RASCW.ORG

WRA.org



REALTORS Association of South Central Wisconsin

Your LOCAL Association



REALTORS® ASSOCIATION OF SOUTH CENTRAL WISCONSIN



Where Do I Find RASCW Resources?

"Pull out your device and lets go!!"

rascw.org

Facebook Instagram LinkedIn Twitter YouTube

WHO IS RASCW/SCWMLS?

RASCW is a TEAM! The team is made up of YOU, The RASCW Staff and The South Central WI MLS!

Let's get acquainted...

RASCW STAFF













follow us

RASCW.ORG







Member Benefits, Orientation, Pro Standards, Arbitration, Member Events and **Public/Political Activism**

SCWMLS STAFF













608-240-2800



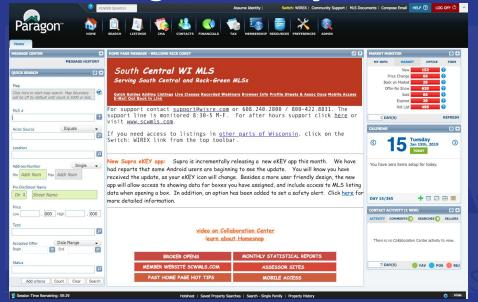
follow us

f

RASCW.ORG

Listing Rules - Statistics - Support - Public Records - Forms

Paragon MLS System



Supra Keyboxes/eKEY



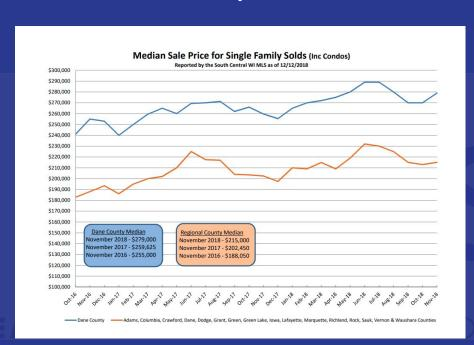






SCWMLS Statistics

Statistics are pulled on the 12th of every month and published across social media platforms, as well as in the monthly NEWSLETTER



	NOVEMBER	2018 STA	JANUARY - NOVEMBER			
ADAMS / GREEN LAKE / MARQUETTE / WAUSHARA	2018	2017	2016	2018	2017	201
New Listings	94	98	66	1.928	1.617	1.47
# Sales	132	112	81	1.382	1.058	89
Average Sale Price	171,285	152,355	170,848	166,787	166,501	149,08
Median Sale Price	148,700	130,500	130,000	133,000	127,500	119,45
Total # Active Residential Listings at end of Period	759	838	912	759	838	91
COLUMBIA COUNTY	2018	2017	2016	2018	2017	201
New Listings	57	37	58	979	988	1,00
# Sales	53	57	56	778	775	78
Average Sale Price	223,143	213,559	181,682	221,760	207,253	196,21
Median Sale Price	190,000	199,900	149,500	199,000	187,000	171,50
Total # Active Residential Listings at end of Period	203		295	203	225	29
CRAWFORD / RICHLAND / VERNON COUNTIES	2018	2017	2016	2018	2017	201
# New Listings # Sales	42 53	43 57	33	854 564	663	54 35
# Sales Average Sale Price	175.788	139.599	164.832	170.469	146.790	138.39
Average Sale Price Median Sale Price	175,788	120.000	184,832	142,500	126,500	138,39
Total # Active Residential Listings at end of Period	139,000	248	217	259	248	121,80
DANE COUNTY	2018	2017	2016	2018	2017	201
			2016			
# New Listings # Sales	469 587	438	461	8,864 7,503	9,024	9,03
Average Sale Price	304.141	294.554	285.532	313.416	296.325	275.90
Median Sale Price	279.000	259.625	255,000	278.000	264.900	245.00
Total # Active Residential Listings at end of Period	1,305	1,186	1,428	1,305	1,186	1,42
DODGE COUNTY	2018	2017	2016			201
# New Listings	75	75	50	2018 1,162	2017	81
# New Listings # Sales	77	74	42	891	734	63
Average Sale Price	175.859	160.626	164.147	171.946	156.712	149.26
Median Sale Price	150,000	131,000	130 700	149 000	135,000	128.00
Total # Active Residential Listings at end of Period	262	258	212	262	258	21
GRANT / IOWA / LAFAYETTE COUNTIES	2018	2017	2016	2018	2017	201
# New Listings	45	55	52	1,029	1,043	1,10
# Sales	68	77	56	759	768	73
Average Sale Price	168,183	160,849	168,008	166,163	155,544	156,81
Median Sale Price	134,750	134,000	135,875	135,000	127,500	125,00
Total # Active Residential Listings at end of Period	300	309	394	300	309	39
GREEN COUNTY	2018	2017	2016	2018	2017	201
# New Listings	26	27	32	508	552	56
# Sales	30	34	39	416	443	42
Average Sale Price	203,126	226,660	179,520	211,220	193,819	188,34
Median Sale Price	163,950	159,500	142,000	180,500	160,000	156,00
Total # Active Residential Listings at end of Period	88	89	125	88	89	12
ROCK COUNTY	2018	2017	2016	2018	2017	201
# New Listings	174	165	156	2,578	2,473	2,52
# Sales	189	187	166	2,100	2,118	2,13
Average Sale Price	168,419	164,511	141,100	171,176	157,470	147,22
Median Sale Price Total # Active Residential Listings at end of Period	163,500	147,500	129,500 513	158,500	140,000	137,50
SAUK COUNTY	2018	2017	2016	2018	2017	201
# New Listings	2018	2017	77	1,160	1.161	1.23
# Sales	66	70	73	884	867	86
Average Sale Price	212,357	187,516	181,422	210,769	198,487	180.52
Median Sale Price	187,450	173,000	166,900	185,000	172,500	162,00
Total # Active Residential Listings at end of Period	299	339	440	299	339	44

Current sales reported as of December 12, 2018 - More MLS statistics are available at www.scwmis.com.

OTE - This representation is based in whole or in part on data supplied to the Scuth Central Wilsconsin MLS Corp by its Participants & neighboring ML.

The MLS does not reflect all real estatio activity in the market

RASCW Committees

RASCW Committees are a GREAT way to #getinvolved!

- Affordable Housing Equal Opportunities
- Commercial Services
- Membership Networking
- Orientation
- Professional Standards
- Green Lake Chapter
- Sauk Columbia Chapter
- Southwest Chapter

Reach out to Rick Corey at RASCW to find out how YOU can #getinvolved

RASCW FUN(D) EVENTS

RASCW holds many fundraising events every year, which directly support causes in the community!

- Cindy Strange Memorial Golf Outing
- Bocce Ball Tournament
- Trivia Extravaganza
- Bags Tournament
- Euchre Tournament
- Toys For Tots Holiday Party
- Governmental Affair Silent and Live Auction



















Just an example of some of our past **RASCW Events!**

Joining a committee is a great way to #getinvolved and help us plan these amazing events!

> See all of our videos on the RASCW YouTube Channel!

Trivia Extravaganza



Toys For Tacos - Sauk Columbia





Let's ask the question again...

Who is RASCW?
RASCW is a TEAM!
RASCW is YOU!

We look forward to joining you on your journey!
#getinvolved

RASCW.ORG/resources